

RIWA

FLOOR PLANS



BUILDING 01 APARTMENT TYPE 1A









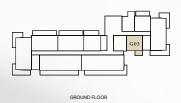
| UNITNO | SUITE AREA |             | BALCONY   |             | TOTAL AREA      |                   |
|--------|------------|-------------|-----------|-------------|-----------------|-------------------|
| G01    | 62.24 SQM  | 669.95 SQFT | 16.74 SQM | 180.19 SQFT | (MIN) 78.98 SQM | (MIN) 850.13 SQFT |
| G09    | 63.17 SQM  | 679.96 SQFT | 18.32 SQM | 197.19 SQFT | (MAX) 81.49 SQM | (MAX) 877.15 SQFT |



BUILDING O1

APARTMENT TYPE 1B









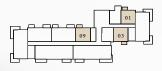
| UNITNO | SUITE AREA |             | BALCONY  |            | TOTAL AREA      |                   |
|--------|------------|-------------|----------|------------|-----------------|-------------------|
| G03    | 63.74 SQM  | 686.09 SQFT | 8.92 SQM | 96.01 SQFT | (MIN) 72.66 SQM | (MIN) 782.10 SQFT |



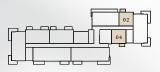
### ONE BEDROOM

#### BUILDING 01 APARTMENT TYPE 1C

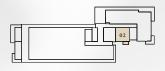








LEVEL 2-9




LEVEL 10



| UNITNO   | SUITE AREA |             | BALCONY  |            | TOTAL AREA      |                   |
|--|------------|-------------|----------|------------|-----------------|-------------------|
| 101, 202, 302, 402,<br>502, 602, 702, 802, 902               | 62.24 SQM  | 669.95 SQFT | 5.24 SQM | 56.40 SQFT | (MIN) 67.48 SQM | (MIN) 726.35 SQFT |
| 103, 109, 204, 304,<br>404, 504, 604, 704, 804,<br>904, 1002 | 63.74 SQM  | 686.09 SQFT | 5.24 SQM | 56.40 SQFT | (MAX) 68.98 SQM | (MAX) 742.49 SQFT |





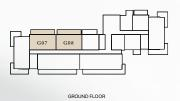


### TWO BEDROOM

BUILDING O1

APARTMENT TYPE 2C









| UNITNO | SUITE AREA |              | BALC      | ONY         | TOTAL AREA       |                    |
|--------|------------|--------------|-----------|-------------|------------------|--------------------|
| G08    | 104.10 SQM | 1120.52 SQFT | 30.16 SQM | 324.64 SQFT | (MIN) 134.26 SQM | (MIN) 1445.16 SQFT |
| G07    | 104.24 SQM | 1122.03 SQFT | 30.16 SQM | 324.64 SQFT | (MAX) 134.40 SQM | (MAX) 1446.67 SQFT |



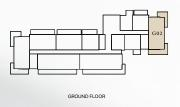
### TWO BEDROOM

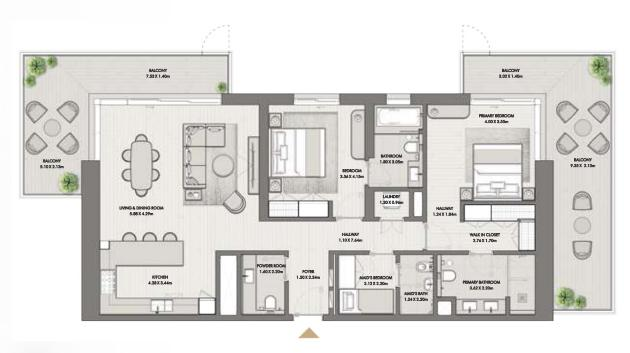
BUILDING O1

APARTMENT TYPE 2D









| UNITNO | SUITE AREA |              | BALCONY   |             | TOTAL AREA       |                    |  |
|--------|------------|--------------|-----------|-------------|------------------|--------------------|--|
| G02    | 130.26 SQM | 1402.11 SQFT | 54.45 SQM | 586.09 SQFT | (MIN) 184.71 SQM | (MIN) 1988.20 SQFT |  |



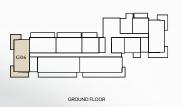
### TWO BEDROOM

BUILDING O1

APARTMENT TYPE 2D







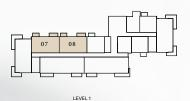


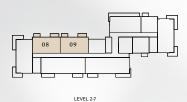
| UNIT NO | SUITE AREA |           | BALCONY   |             | TOTAL AREA       |                    |
|---------|------------|-----------|-----------|-------------|------------------|--------------------|
| G06     | 130.25 SQM | 1402 SQFT | 52.97 SQM | 570.16 SQFT | (MIN) 183.22 SQM | (MIN) 1972.16 SQFT |



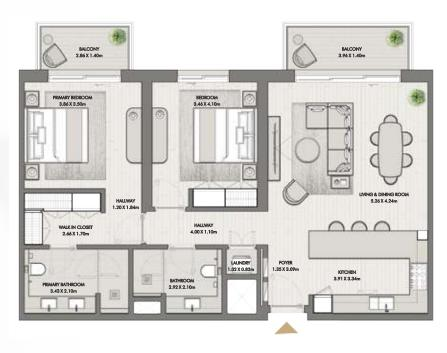
# BUILDING O1 APARTMENT TYPE 2H









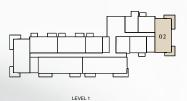


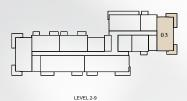
| UNIT NO                              | SUITE AREA |              | BALCONY   |             | TOTAL AREA       |                    |
|--------------------------------------|------------|--------------|-----------|-------------|------------------|--------------------|
| 108, 209, 309, 409,<br>509, 609, 709 | 104.08 SQM | 1120.31 SQFT | 12.47 SQM | 134.23 SQFT | (MIN) 116.55 SQM | (MIN) 1254.53 SQFT |
| 107, 208, 308, 408,<br>508, 608, 708 | 104.24 SQM | 1122.03 SQFT | 12.47 SQM | 134.23 SQFT | (MAX) 116.71 SQM | (MAX) 1256.25 SQFT |



# BUILDING O1 APARTMENT TYPE 2J









| UNIT NO  | SUITE AREA |              | BALC      | CONY        | TOTAL AREA       |                    |
|--|------------|--------------|-----------|-------------|------------------|--------------------|
| 102, 203, 303, 403,<br>503, 603, 703, 803, 903 | 130.26 SQM | 1402.11 SQFT | 31.08 SQM | 334.54 SQFT | (MIN) 161.34 SQM | (MIN) 1736.65 SQFT |





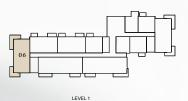
### TWO BEDROOM

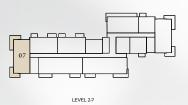
BUILDING O1

APARTMENT TYPE 2J











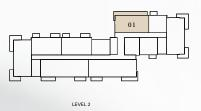
| UNIT NO                              | SUITE AREA |              | BALC      | CONY        | TOTAL AREA       |                    |
|--------------------------------------|------------|--------------|-----------|-------------|------------------|--------------------|
| 106, 207, 307, 407,<br>507, 607, 707 | 130.26 SQM | 1402.11 SQFT | 33.81 SQM | 363.93 SQFT | (MIN) 164.07 SQM | (MIN) 1766.03 SQFT |



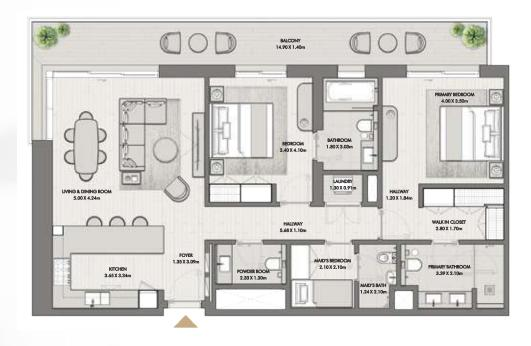


BUILDING O1 APARTMENT TYPE 2M LEVEL 2









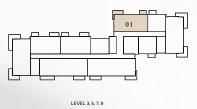
| UNITNO | SUITE AREA |              | BALCONY   |             | TOTAL AREA       |                    |  |
|--------|------------|--------------|-----------|-------------|------------------|--------------------|--|
| 201    | 115.27 SQM | 1240.75 SQFT | 27.44 SQM | 295.36 SQFT | (MIN) 142.71 SQM | (MIN) 1536.12 SQFT |  |



# BUILDING O1 APARTMENT TYPE 2N

LEVEL 3, 5, 7, 9









| UNITNO             | SUITE AREA |              | BALC      | CONY        | TOTAL AREA       |                    |
|--------------------|------------|--------------|-----------|-------------|------------------|--------------------|
| 301, 501, 701, 901 | 115.27 SQM | 1240.75 SQFT | 14.47 SQM | 155.75 SQFT | (MIN) 129.74 SQM | (MIN) 1396.51 SQFT |

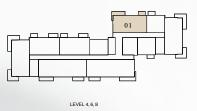


BUILDING O1

APARTMENT TYPE 2P

LEVEL 4, 6, 8









| UNITNO        | SUITE AREA |              | BALCONY   |             | TOTAL AREA       |                    |
|---------------|------------|--------------|-----------|-------------|------------------|--------------------|
| 401, 601, 801 | 115.27 SQM | 1240.75 SQFT | 18.10 SQM | 194.83 SQFT | (MIN) 133.37 SQM | (MIN) 1435.58 SQFT |

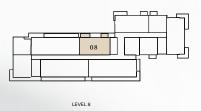


### TWO BEDROOM

BUILDING O1
APARTMENT TYPE 2S

LEVEL 8









| UNITNO | SUITE AREA |              | BALCONY   |             | TOTAL AREA       |                    |
|--------|------------|--------------|-----------|-------------|------------------|--------------------|
| 808    | 106.86 SQM | 1150.23 SQFT | 12.47 SQM | 134.23 SQFT | (MIN) 119.33 SQM | (MIN) 1284.46 SQFT |

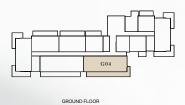


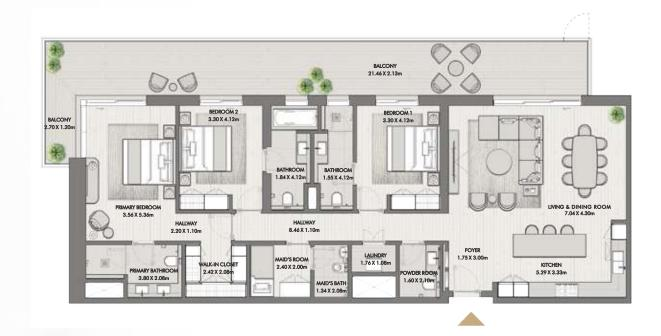
BUILDING O1

APARTMENT TYPE 3A









| UNITNO | SUITE AREA |              | BALC      | CONY        | TOTAL AREA       |                    |  |
|--------|------------|--------------|-----------|-------------|------------------|--------------------|--|
| G04    | 166.08 SQM | 1787.67 SQFT | 57.10 SQM | 614.62 SQFT | (MIN) 223.18 SQM | (MIN) 2402.29 SQFT |  |

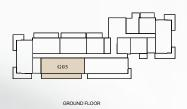


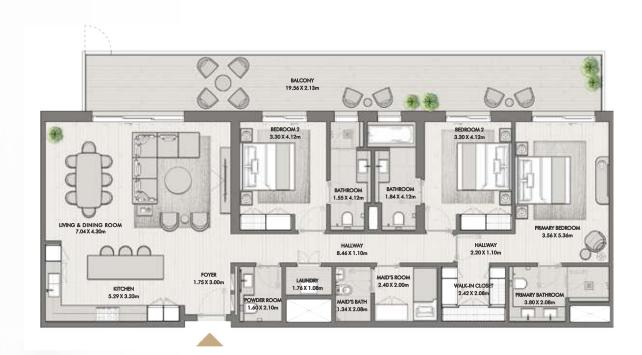
BUILDING O1

APARTMENT TYPE 3B









| UNITNO | SUITE AREA |              | BALCONY   |             | TOTAL AREA       |                    |
|--------|------------|--------------|-----------|-------------|------------------|--------------------|
| G05    | 167.63 SQM | 1804.35 SQFT | 48.58 SQM | 522.91 SQFT | (MIN) 216.21 SQM | (MIN) 2327.26 SQFT |

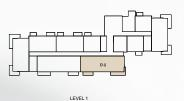


BUILDING O1

APARTMENT TYPE 3D

LEVEL 1, 2, 4, 6



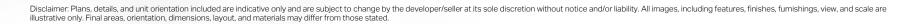






| UNITNO             | SUITE AREA |              | BALCONY   |             | TOTAL AREA       |                    |
|--------------------|------------|--------------|-----------|-------------|------------------|--------------------|
| 104, 205, 405, 605 | 166.08 SQM | 1787.67 SQFT | 22.47 SQM | 241.86 SQFT | (MIN) 188.55 SQM | (MIN) 2029.53 SQFT |

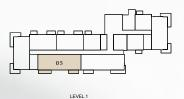


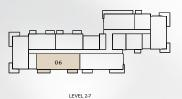




# BUILDING O1 APARTMENT TYPE 3E









| UNITNO                               | SUITE AREA |              | BALCONY   |             | TOTAL AREA       |                    |
|--------------------------------------|------------|--------------|-----------|-------------|------------------|--------------------|
| 105, 206, 306, 406, 506,<br>606, 706 | 167.63 SQM | 1804.35 SQFT | 19.53 SQM | 210.22 SQFT | (MIN) 187.16 SQM | (MIN) 2014.57 SQFT |





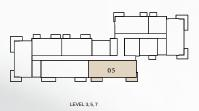
BUILDING O1

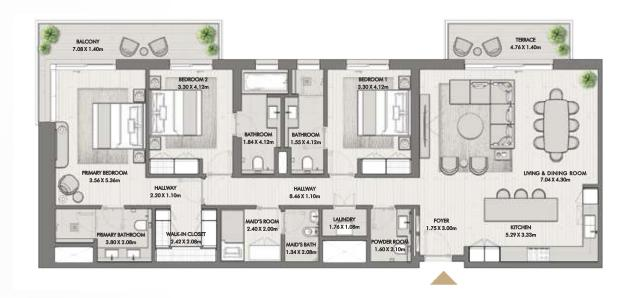
APARTMENT TYPE 3G

LEVEL 3,5,7









| UNITNO        | SUITE AREA |              | BALCONY   |             | TOTAL AREA       |                    |
|---------------|------------|--------------|-----------|-------------|------------------|--------------------|
| 305, 505, 705 | 166.08 SQM | 1787.67 SQFT | 18.83 SQM | 202.68 SQFT | (MIN) 184.91 SQM | (MIN) 1990.35 SQFT |



#### THREE BEDROOM

BUILDING O1

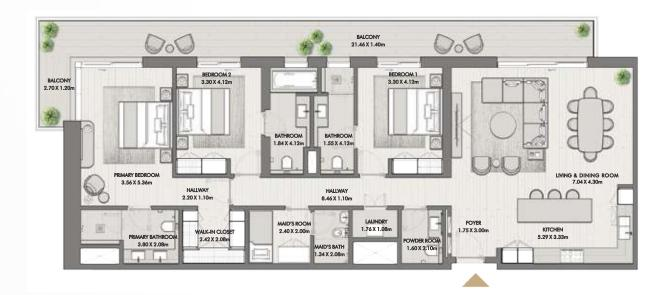
APARTMENT TYPE 3H

LEVEL 8









| UNITNO | SUITE AREA |              | BALCONY   |             | TOTAL AREA       |                    |
|--------|------------|--------------|-----------|-------------|------------------|--------------------|
| 805    | 166.08 SQM | 1787.67 SQFT | 41.32 SQM | 444.76 SQFT | (MIN) 207.40 SQM | (MIN) 2232.43 SQFT |



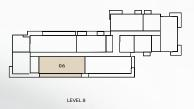
BUILDING O1

APARTMENT TYPE 3J

LEVEL 8









| UNITNO | SUITE AREA |              | BALCONY   |             | TOTAL AREA       |                    |
|--------|------------|--------------|-----------|-------------|------------------|--------------------|
| 806    | 167.63 SQM | 1804.35 SQFT | 34.18 SQM | 367.91 SQFT | (MIN) 201.81 SQM | (MIN) 2172.26 SQFT |



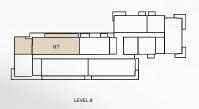
BUILDING O1

APARTMENT TYPE 3K

LEVEL 8









| UNITNO | SUITE AREA |              | BALCONY   |             | TOTAL AREA       |                    |
|--------|------------|--------------|-----------|-------------|------------------|--------------------|
| 807    | 165.05 SQM | 1776.58 SQFT | 89.78 SQM | 966.38 SQFT | (MIN) 254.83 SQM | (MIN) 2742.96 SQFT |



LEVEL 10

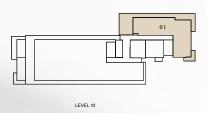
#### FOUR BEDROOM

BUILDING O1 APARTMENT TYPE 4A



RIWA







| UNITNO | SUITE AREA |              | BALCONY   |              | TOTAL AREA       |                    |
|--------|------------|--------------|-----------|--------------|------------------|--------------------|
| 1001   | 270.98 SQM | 2916.80 SQFT | 136.9 SQM | 1473.58 SQFT | (MIN) 407.88 SQM | (MIN) 4390.38 SQFT |

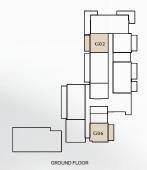




BUILDING 02 APARTMENT TYPE 1A

**GROUND FLOOR** 







1.25 X 0.85m

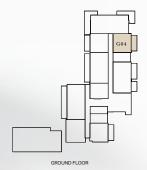
| UNIT NO | SUITE AREA |             | BALCONY    |             | TOTAL AREA      |                   |
|---------|------------|-------------|------------|-------------|-----------------|-------------------|
| G02     | 61.98 SQM  | 667.15 SQFT | 16.60 SQM  | 178.68 SQFT | (MIN) 78.58 SQM | (MIN) 845.83 SQFT |
| G06     | 63.68 SQM  | 685.45 SQFT | 16.44 2SQM | 176.96 SQFT | (MAX) 80.12 SQM | (MAX) 862.40 SQFT |





BUILDING 02 APARTMENT TYPE 1A









| UNIT NO | SUITE AREA |             | BALCONY   |             | TOTAL AREA      |                   |
|---------|------------|-------------|-----------|-------------|-----------------|-------------------|
| G04     | 63.80 SQM  | 686.74 SQFT | 16.44 SQM | 176.96 SQFT | (MIN) 80.24 SQM | (MIN) 863.70 SQFT |



BUILDING 02 APARTMENT TYPE 1C

LEVEL 1, 2-6, 7, 8, 9

LEVEL 1



LEVEL 2-6

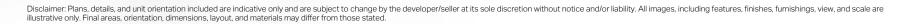
LEVEL 9

LEVEL 7







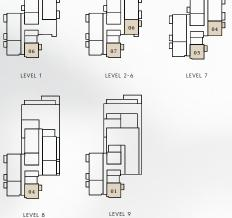




BUILDING 02 APARTMENT TYPE 1C

LEVEL 1, 2-6, 7, 8, 9







| UNITNO  | SUITE AREA |             | BALCONY  |            | TOTAL AREA      |                   |
|---|------------|-------------|----------|------------|-----------------|-------------------|
| 102, 202, 206, 302, 306, 402, 406, 502, 506 602, 606, 704 | 61.98 SQM  | 667.15 SQFT | 5.35 SQM | 57.59 SQFT | (MIN) 67.33 SQM | (MIN) 724.73 SQFT |
| 106, 207, 307, 407, 507<br>607, 705, 804, 901             | 63.68 SQM  | 685.45 SQFT | 5.24 SQM | 56.40 SQFT | (MIN) 68.92 SQM | (MIN) 741.85 SQFT |

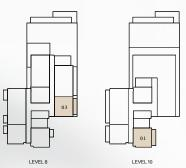




BUILDING 02 APARTMENT TYPE 1D

LEVEL 8, 10







| UNIT NO | SUITE AREA |             | BALCONY   |             | TOTAL AREA      |                   |
|---------|------------|-------------|-----------|-------------|-----------------|-------------------|
| 803     | 62.13 SQM  | 668.76 SQFT | 11.57 SQM | 124.54 SQFT | (MIN) 73.70 SQM | (MIN) 793.30 SQFT |
| 1001    | 63.68 SQM  | 685.45 SQFT | 11.57 SQM | 124.54 SQFT | (MIN) 75.25 SQM | (MIN) 809.98 SQFT |





**BUILDING 02** APARTMENT TYPE 1D LEVEL 10









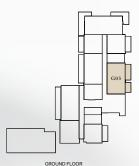
| UNITNO | SUITE AREA |             | BALCONY   |             | TOTAL AREA      |                   |
|--------|------------|-------------|-----------|-------------|-----------------|-------------------|
| 1002   | 62.15 SQM  | 668.98 SQFT | 11.57 SQM | 124.54 SQFT | (MIN) 73.72 SQM | (MIN) 793.51 SQFT |





BUILDING 02 APARTMENT TYPE 2A







| UNIT NO | SUITE AREA |              | BALCONY   |             | TOTAL AREA       |                    |
|---------|------------|--------------|-----------|-------------|------------------|--------------------|
| G05     | 103.57 SQM | 1114.82 SQFT | 26.34 SQM | 283.52 SQFT | (MIN) 129.91 SQM | (MIN) 1398.34 SQFT |

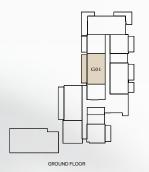




### TWO BEDROOM

BUILDING 02 APARTMENT TYPE 2B







| UNITNO | SUITE AREA |              | BALCONY   |             | TOTAL AREA       |                    |
|--------|------------|--------------|-----------|-------------|------------------|--------------------|
| G01    | 102.04 SQM | 1098.35 SQFT | 29.63 SQM | 318.93 SQFT | (MIN) 131.67 SQM | (MIN) 1417.28 SQFT |

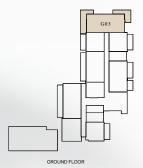




BUILDING 02 APARTMENT TYPE 2D







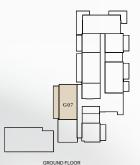


| UNIT NO | SUITE AREA |              | BALCONY   |             | TOTAL AREA       |                    |
|---------|------------|--------------|-----------|-------------|------------------|--------------------|
| G03     | 128.87 SQM | 1387.14 SQFT | 54.67 SQM | 588.46 SQFT | (MIN) 183.54 SQM | (MIN) 1975.61 SQFT |



BUILDING 02 APARTMENT TYPE 2F







| UNIT NO | SUITE AREA |              | BALCONY   |             | TOTAL AREA       |                    |
|---------|------------|--------------|-----------|-------------|------------------|--------------------|
| G07     | 115.38 SQM | 1241.94 SQFT | 34.30 SQM | 369.20 SQFT | (MIN) 149.68 SQM | (MIN) 1611.14 SQFT |





BUILDING 02 APARTMENT TYPE 2G

LEVEL 1-7







| UNITNO                              | SUITE AREA |              | BALCONY   |             | TOTAL AREA       |                    |
|-------------------------------------|------------|--------------|-----------|-------------|------------------|--------------------|
| 101, 201, 301, 401, 501<br>601, 701 | 102.04 SQM | 1098.35 SQFT | 12.4 SQM  | 133.47 SQFT | (MIN) 114.44 SQM | (MIN) 1231.82 SQFT |
| 105, 205, 305, 405, 505<br>605, 705 | 103.57 SQM | 1114.82 SQFT | 12.58 SQM | 135.41 SQFT | (MAX) 116.15 SQM | (MAX) 1250.23 SQFT |





#### \_\_\_\_

# TWO BEDROOM

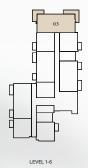
BUILDING 02

APARTMENT TYPE 2J

LEVEL 1-6









| UNITNO                         | SUIT       | E AREA       | BALCONY   |             | TOTAL AREA       |                    |
|--------------------------------|------------|--------------|-----------|-------------|------------------|--------------------|
| 103, 203, 303, 403<br>503, 603 | 128.87 SQM | 1387.14 SQFT | 32.39 SQM | 348.64 SQFT | (MIN) 161.26 SQM | (MIN) 1735.79 SQFT |



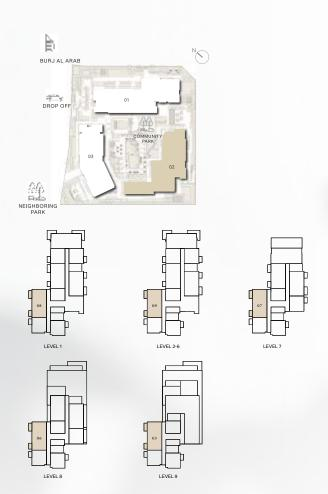
\_\_\_\_

# TWO BEDROOM

#### BUILDING 02 APARTMENT TYPE 2L

LEVEL 1, 2-9







| UNITNO  | SUITE AREA |              | BALCONY   |             | TOTAL AREA       |                    |
|---|------------|--------------|-----------|-------------|------------------|--------------------|
| 108, 209, 309, 409, 509<br>609, 707, 806, 903 | 115.38 SQM | 1241.94 SQFT | 12.47 SQM | 134.23 SQFT | (MIN) 127.85 SQM | (MIN) 1376.16 SQFT |



BUILDING 02 APARTMENT TYPE 2R LEVEL 7













BUILDING 02 APARTMENT TYPE 2T LEVEL 8





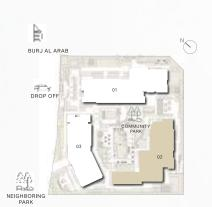




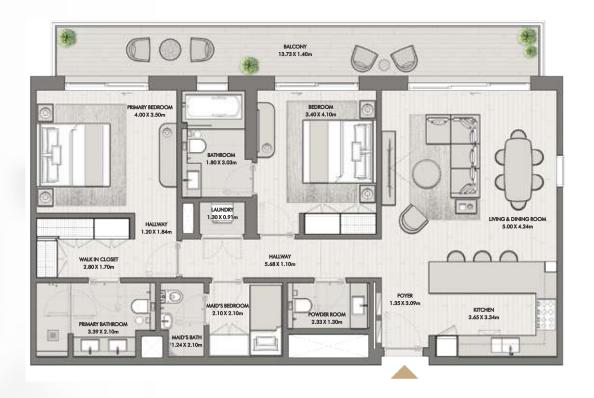
| UNIT NO | SUIT       | E AREA       | BALCONY   |             | TOTAL AREA       |                    |
|---------|------------|--------------|-----------|-------------|------------------|--------------------|
| 801     | 102.77 SQM | 1106.21 SQFT | 58.99 SQM | 634.96 SQFT | (MIN) 161.76 SQM | (MIN) 1741.17 SQFT |



BUILDING 02 APARTMENT TYPE 2V LEVEL 10







| UNIT NO | SUIT       | E AREA       | BALCONY   |             | TOTAL AREA       |                    |
|---------|------------|--------------|-----------|-------------|------------------|--------------------|
| 1003    | 115.38 SQM | 1241.94 SQFT | 24.16 SQM | 260.06 SQFT | (MIN) 139.54 SQM | (MIN) 1501.99 SQFT |





BUILDING 02 APARTMENT TYPE 2W LEVEL 8







| UNIT NO | SUIT       | E AREA       | BALC      | ONY         | TOTAL            | _ AREA             |
|---------|------------|--------------|-----------|-------------|------------------|--------------------|
| 802     | 103.57 SQM | 1114.82 SQFT | 21.01 SQM | 226.15 SQFT | (MIN) 124.58 SQM | (MIN) 1340.97 SQFT |

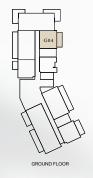






BUILDING 03 APARTMENT TYPE 1A







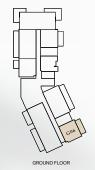


| UNITNO | SUIT      | E AREA      | BALC      | CONY        | TOTAL           | _ AREA            |
|--------|-----------|-------------|-----------|-------------|-----------------|-------------------|
| G04    | 63.69 SQM | 685.55 SQFT | 16.44 SQM | 176.96 SQFT | (MIN) 80.13 SQM | (MIN) 862.51 SQFT |



BUILDING 03 APARTMENT TYPE 1A









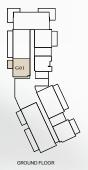
| UNITNO | SUIT      | E AREA      | BALC      | CONY        | TOTAL           | _ AREA            |
|--------|-----------|-------------|-----------|-------------|-----------------|-------------------|
| G06    | 63.72 SQM | 685.88 SQFT | 16.44 SQM | 176.96 SQFT | (MIN) 80.16 SQM | (MIN) 862.83 SQFT |



BUILDING 03

APARTMENT TYPE 1B









| UNIT NO | SUIT      | E AREA      | BALC     | CONY       | TOTAL           | _ AREA            |
|---------|-----------|-------------|----------|------------|-----------------|-------------------|
| G01     | 62.15 SQM | 668.98 SQFT | 8.92 SQM | 96.01 SQFT | (MIN) 71.07 SQM | (MIN) 764.99 SQFT |



BUILDING 03

APARTMENT TYPE 1C

LEVEL 1-8, 9









| UNITNO   | SUIT      | JITE AREA BALCONY |          | CONY       | TOTAL AREA      |                   |
|--|-----------|-------------------|----------|------------|-----------------|-------------------|
| 101, 201, 301, 401,<br>501, 601, 701, 801, 901 | 62.15 SQM | 668.98 SQFT       | 5.24 SQM | 56.40 SQFT | (MIN) 67.39 SQM | (MIN) 725.38 SQFT |
| 104, 204, 304, 404, 504,<br>604, 704, 804      | 63.69 SQM | 685.55 SQFT       | 5.24 SQM | 56.40 SQFT | (MAX) 68.93 SQM | (MAX) 741.96 SQFT |

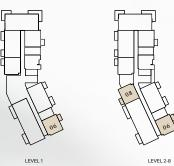


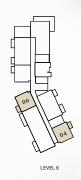
BUILDING O3

APARTMENT TYPE 1C

LEVEL 1, 2-8, 9









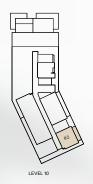
| UNIT NO  | SUITE AREA |             | BALCONY  |            | TOTAL AREA      |                   |
|--|------------|-------------|----------|------------|-----------------|-------------------|
| 208, 308, 408, 508, 608, 708, 808, 906         | 62.15 SQM  | 668.98 SQFT | 5.24 SQM | 56.40 SQFT | (MIN) 67.39 SQM | (MIN) 725.38 SQFT |
| 106, 206, 306, 406, 506,<br>606, 706, 806, 904 | 63.72 SQM  | 685.88 SQFT | 5.24 SQM | 56.40 SQFT | (MAX) 68.96 SQM | (MAX) 742.28 SQFT |





BUILDING O3 APARTMENT TYPE 1D LEVEL 10









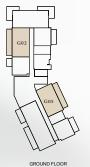
| UNITNO | SUIT      | E AREA      | BALC      | CONY        | TOTAL           | _ AREA            |
|--------|-----------|-------------|-----------|-------------|-----------------|-------------------|
| 1002   | 63.72 SQM | 685.88 SQFT | 11.57 SQM | 124.54 SQFT | (MIN) 75.29 SQM | (MIN) 810.41 SQFT |



BUILDING O3

APARTMENT TYPE 2B







| UNIT NO | SUITE AREA |              | BALCONY   |             | TOTAL AREA       |                    |
|---------|------------|--------------|-----------|-------------|------------------|--------------------|
| G02     | 102.06 SQM | 1098.56 SQFT | 29.84 SQM | 321.19 SQFT | (MIN) 131.90 SQM | (MIN) 1419.76 SQFT |
| G05     | 103.66 SQM | 1115.79 SQFT | 29.63 SQM | 318.93 SQFT | (MAX) 133.29 SQM | (MAX) 1434.72 SQFT |





#### \_\_\_\_

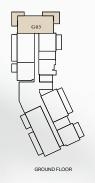
# TWO BEDROOM

BUILDING O3

APARTMENT TYPE 2E









| UNITNO | SUITE AREA |              | BALCONY   |             | TOTAL AREA       |                    |
|--------|------------|--------------|-----------|-------------|------------------|--------------------|
| G03    | 128.87 SQM | 1387.14 SQFT | 44.66 SQM | 480.72 SQFT | (MIN) 173.53 SQM | (MIN) 1867.86 SQFT |

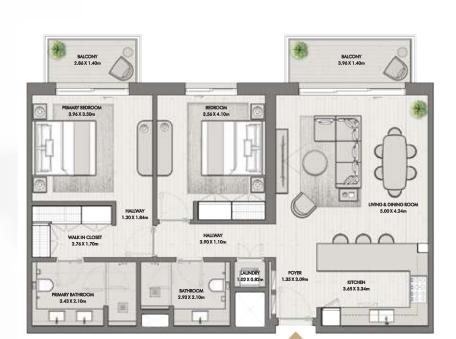


# BUILDING O3 APARTMENT TYPE 2G

LEVEL 1-8, 9







| UNIT NO  | SUITE AREA |              | BALCONY   |             | TOTAL AREA       |                    |
|--|------------|--------------|-----------|-------------|------------------|--------------------|
| 102, 202, 302, 402, 502,<br>602, 702, 802      | 102.06 SQM | 1098.56 SQFT | 12.46 SQM | 134.12 SQFT | (MIN) 114.52 SQM | (MIN) 1232.68 SQFT |
| 105, 205, 305, 405, 505,<br>605, 705, 805, 903 | 103.66 SQM | 1115.79 SQFT | 12.32 SQM | 132.61 SQFT | (MAX) 115.98 SQM | (MAX) 1248.40 SQFT |





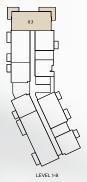
BUILDING O3

APARTMENT TYPE 2K

LEVEL 1-8









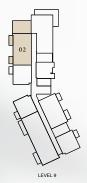
| UNIT NO                                   | SUITE AREA |              | BALCONY   |             | TOTAL AREA       |                    |
|---|------------|--------------|-----------|-------------|------------------|--------------------|
| 103, 203, 303, 403, 503,<br>603, 703, 803 | 128.87 SQM | 1387.14 SQFT | 31.08 SQM | 334.54 SQFT | (MIN) 159.95 SQM | (MIN) 1721.69 SQFT |



BUILDING O3 APARTMENT TYPE 2U LEVEL 9









| UNIT NO | SUITE AREA |              | BALCONY   |             | TOTAL AREA       |                    |
|---------|------------|--------------|-----------|-------------|------------------|--------------------|
| 902     | 102.77 SQM | 1106.21 SQFT | 57.97 SQM | 623.98 SQFT | (MIN) 160.74 SQM | (MIN) 1730.19 SQFT |



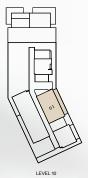
\_\_\_\_

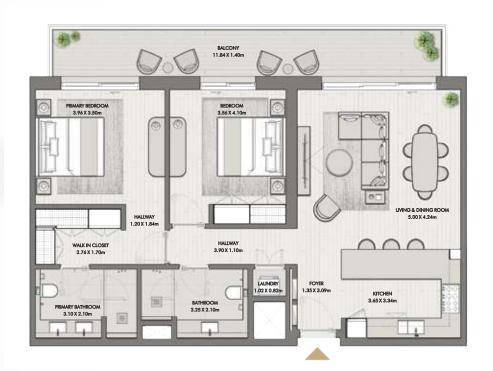
# TWO BEDROOM

BUILDING O3 APARTMENT TYPE 2W

LEVEL 10







| UNIT NO | SUITE AREA |              | BALCONY   |             | TOTAL AREA       |                    |
|---------|------------|--------------|-----------|-------------|------------------|--------------------|
| 1001    | 103.66 SQM | 1115.79 SQFT | 20.87 SQM | 224.64 SQFT | (MIN) 124.53 SQM | (MIN) 1340.43 SQFT |





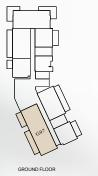
### THREE BEDROOM

BUILDING O3

APARTMENT TYPE 3C









| UNITNO | SUITE AREA |              | BALCONY   |             | TOTAL AREA       |                    |
|--------|------------|--------------|-----------|-------------|------------------|--------------------|
| G07    | 166.22 SQM | 1789.18 SQFT | 42.20 SQM | 454.24 SQFT | (MIN) 208.42 SQM | (MIN) 2243.41 SQFT |



## THREE BEDROOM

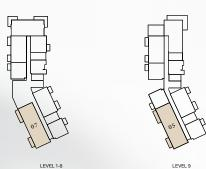
BUILDING 03

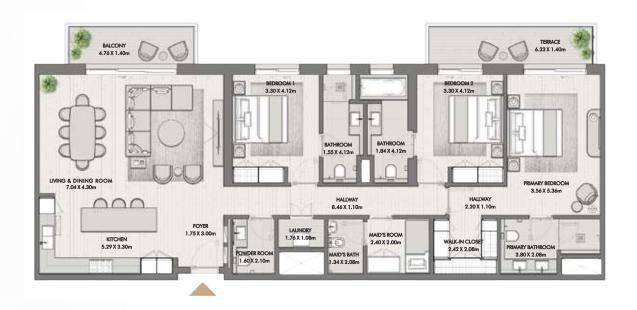
APARTMENT TYPE 3F

LEVEL 1-8, 9









| UNIT NO                                     | SUITE AREA |              | BALCONY   |             | TOTAL AREA       |                    |
|---|------------|--------------|-----------|-------------|------------------|--------------------|
| 107, 207, 307, 407, 507, 607, 707, 807, 905 | 166.22 SQM | 1789.18 SQFT | 19.70 SQM | 212.05 SQFT | (MIN) 185.92 SQM | (MIN) 2001.22 SQFT |



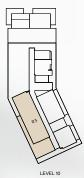
## THREE BEDROOM

BUILDING 03 APARTMENT TYPE 3L

LEVEL 10









| UNITNO | SUITE AREA |              | BALCONY   |             | TOTAL AREA       |                    |
|--------|------------|--------------|-----------|-------------|------------------|--------------------|
| 1003   | 174.23 SQM | 1875.39 SQFT | 85.89 SQM | 924.51 SQFT | (MIN) 260.12 SQM | (MIN) 2799.91 SQFT |



